WS 810F I / WS 810P I

Multifunctional IP wallmount stations with colour TFT display







The station series WS 810 puts a face to the voice

The multifunctional master stations of series WS 810F I / WS 810P I are equipped with colour TFT displays for graphical menu navigation and display of IP video streams or analogue video signals (PAL or NTSC). Besides communication, the stations can carry out control functions in other systems. The amplifier provides the necessary volume in areas with high ambient noise.

The stations are made in polycarbonate construction for internal and out-door areas and are protected against dust, dirt and water jets, which may occur in industrial environments. The special foil on the front panel has a dirt-repellent effect and can be quickly and easily cleaned using normal cleaning agents and disinfectants. Large buttons make operation with protective gloves easy.

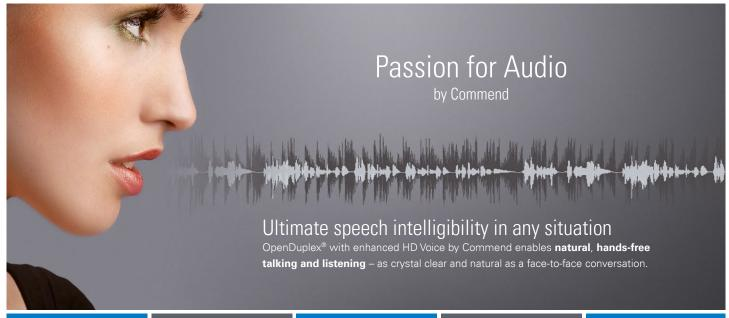
Typical applications:

Series WS 810F I: Production areas, workshops, clean rooms, canteen kitchens as well as internal and outdoor areas, medical environments. Series WS 810P I: Classrooms and social areas, stores, workshops, corridors, as outdoor Intercom station on works premises and parking areas.

Features and highlights

- Resistant polycarbonate construction
- High volume capacity and superior speech quality thanks to integrated class-D amplifier and eHD Voice
- Special audio functions ensure superior speech quality in any situation
- The high sensitivity microphone supports speaking distances of up to 7 m from the microphone, making the device ideally suited e.g. for wheelchair users
- 3,5" colour TFT display with integrated webinterface
- Display of IP video streams (MJPEG), static graphics (JPEG) or analogue CVBS video signal
- Back-lit full keypad and function buttons
- Series WS 810F I: Closed-sealed membrane surface, detergent and disinfectant resistant
- Integrated inputs and outputs for connection of door openers etc.
- Support of different installation options ensure maximum flexibility (flush mounting or surface mounting)















Audio // Basics

eHD Voice	Enhanced HD Voice by Commend transfers the audio signal at a bandwidth of 16 kHz , thus capturing the entire frequency spectrum of the human voice.					
STI	Speech Transmission Index 0.96 – measured under acoustic laboratory conditions (STI is a standard measure for speech intelligibility; it has a possible maximum value of 1.00, which corresponds to perfect intelligibility)					
Sound pressure level	High volume up to 99 dB					
	High volume up to 99 dB High efficient class-D amplifier with 2.5 W					
level						

Learn more

audio.commend.com

Audio // Functions

Loudspeaker/microphone surveillance – ensures the availability of the Intercom station while reducing the need for manual verification of its functionality

Audio monitoring – fully automated emergency calls triggered by defined noise levels for more security

Peer2Peer audio – reduces network and server load to ensure efficient use of resources

Audio recording and lip synchronous audio/video recording of conversations for documentation and evidence keeping purposes

Conference call function for simultaneous talking with multiple conversation partners

Speech activity detection senses when calls are finished (no microphone signal) and terminates the connection automatically

Simplex mode for applications requiring controlled communication – e.g. for security solutions based on the "push-to-talk/release-to-listen" method

OpenDuplex® for natural, hands-free communication

IVC (Intelligent Volume Control) automatically adjusts the device's volume setting to the ambient noise level

Public address functions



WS 810F I / WS 810P I Technical Specifications

Technical data

IP rating acc. EN 60529: IP66 WS 810P I: polycarbonate Front panel: WS 810F I: polycarbonate with closed-sealed membrane surface Microphone: electret condenser microphone polar pattern: omnidirectional Loudspeaker: special membrane type for optimal sound quality sound pressure level: 85 dB/1 W/1 m (3.28 ft), 2 x 8 Ω Amplifier: integrated class-D amplifier with 2.5 W Sound pressure level: max. 99 dB EM sensitivity: 14 mV_{eff} Handset, headset: EM impedance: $3.3 \text{ k}\Omega$ / EM supply: 2.5 VEP level: 850 mV $_{\text{eff}}$ at 0 dBm0 / EP impedance: 200 Ω Input: 3 inputs for floating contacts (detection of 5 input states) 2 relay outputs (switch-over contacts) max. 60 VDC, 2 A, 60 W ¹⁾ Output: expected life: min. 5 x 10⁴ (2 A), 10⁵ (1 A) Line output: for connection loudspeaker module Call indication: multifunction LED (colours: red, green, blue) Keypad: alphanumeric full keypad, white backlight activation force: 3 N, 1 x 106 cycles 3,5" colour TFT display, graphical menu navigation display of IP video streams (MJPEG) or Display: analogue video signals (PAL or NTSC) 320 x 240 pixel, 65,000 colours Transmission bandwidth: -20 °C to +60 °C (-4 °F to +140 °F) Operating temperature range: Storage temperature range: -20 °C to +60 °C (-4 °F to +140 °F) Relative humidity: up to 95%, not condensing Connection: pluggable screw terminals expansion plug for e.g. EB2E2AHE IP Uplink: shielded RJ45 modular jacks analogue video signal: BNC, 75 Ω Power supply: PoE or external supply 22-24 VAC or 20-35 VDĆ power consumption: max. 7.9 W Cabling: min. Cat. 5 PoE (Power over Ethernet): IEEE 802.3af power consumption of the terminal device: Class 0 (0.44 W to 12.95 W) Protocol: IoIP protocol based on UDP/IP Data rate: 10/100 MBit/s (Full/Half Duplex) Mounting: flush mount kit WSFB 50P surface mount kit WSSH 50P Dimensions in mm (inch): with flush mount kit: W 165 (6.5 in), H 280 (11 in), D 13 (0.51 in) with surface mount kit: W 165 (6.5 in), H 280 (11 in), D 51 (2 in)



Line length in LAN

The maximum line length of Cat. 5 cabling in a LAN is 100 m (328 ft) – e.g. from switch to Intercom station.

Extent of supply

- Intercom station
- Snap ferrite
- Short reference
- Operating instructions

¹⁾ The relay output may only be connected to a SELV circuit! A SELV circuit as per IEC/ EN 60950-1 must be separated safely from a dangerous electrical circuit (e.g. 230 V or 110 V mains power), e.g. by means of double insulation. The SELV circuit must not

Weight incl. package:

exceed 60 VDC or 42.4 VAC_{peak} (30 VAC_{eff})!

Colour:

front panel: light-grey (like RAL 7035) front panel frame: graphite-grey (like RAL 7024)

approx. 920 g (2 lbs)

đ

Requirements

System requirements

Intercom Server

- GE 800 (min. PRO 800 1.1) with G8-IP (min. G3-8-IP 4.0b01)
- GE 300 (min. PRO 800 1.1) with G3-IP (min. G3-8-IP 4.0b01)
- IS 300 (min. PRO 800 1.1)
- VirtuoSIS

Configuration software

- min. CCT 800 1.1
- IP Station Config (included in setup of CCT 800 1.1)

Network requirements

IP addresses and ports

- For the WS 810 I, the DHCP functionality is available.
 - If DHCP is not used, the WS 810 I must have a fixed IP address.
- In case of a changing public IP address, dynamic registration of a WS 810 I is possible.
- Communication from the program IP Station Config is done via port 16399 (cannot be configured).
- Communication from the WS 810 I to the Intercom Server (UDP protocol) is done via port 16400 (configurable).

Note: For HTTP authentication the modules support basic authentication only.

QoS requirements

- One-way delay max. 100 ms
- Delay-Jitter max. 50 ms
- 0% packet loss for perfect audio quality

Bandwidth

- Required bandwidth incl. protocol overhead per WS 810 I for upload/download each: speech and data (no video) 96 kBit/s
- Speech is compressed according to G.722 standard

Required bandwidth for video transmission

The following tables show the required **bandwidth** in **Mbit/s** depending on the configured "Quality" and "Max. frame rate" **per IP stream**.

QVGA:

		Max. frame rate							
		1 fps	2 fps	5 fps	10 fps	15 fps	20 fps	25 fps	30 fps
	20%	0.06 Mbit/s	0.12 Mbit/s	0.29 Mbit/s	0.58 Mbit/s	0.87 Mbit/s	1.16 Mbit/s	1.46 Mbit/s	1.75 Mbit/s
Ϊţ	40%	0.08 Mbit/s	0.17 Mbit/s	0.42 Mbit/s	0.84 Mbit/s	1.26 Mbit/s	1.68 Mbit/s	2.10 Mbit/s	2.52 Mbit/s
Quali	60%	0.11 Mbit/s	0.22 Mbit/s	0.55 Mbit/s	1.09 Mbit/s	1.64 Mbit/s	2.18 Mbit/s	2.73 Mbit/s	3.28 Mbit/s
a	80%	0.13 Mbit/s	0.25 Mbit/s	0.63 Mbit/s	1.26 Mbit/s	1.89 Mbit/s	2.51 Mbit/s	3.14 Mbit/s	3.77 Mbit/s
\downarrow	100%	0.16 Mbit/s	0.32 Mbit/s	0.80 Mbit/s	1.60 Mbit/s	2.39 Mbit/s	3.19 Mbit/s	3.99 Mbit/s	4.79 Mbit/s

VGA:

		1 fps	2 fps	5 fps	10 fps	15 fps	20 fps	25 fps	30 fps
Ш	20%	0.15 Mbit/s	0.31 Mbit/s	0.77 Mbit/s	1.54 Mbit/s	2.31 Mbit/s	3.08 Mbit/s	3.86 Mbit/s	4.63 Mbit/s
<u> </u>	40%	0.23 Mbit/s	0.46 Mbit/s	1.15 Mbit/s	2.30 Mbit/s	3.46 Mbit/s	4.61 Mbit/s	5.76 Mbit/s	6.91 Mbit/s
E I	60%	0.31 Mbit/s	0.62 Mbit/s	1.54 Mbit/s	3.08 Mbit/s	4.62 Mbit/s	6.16 Mbit/s	7.70 Mbit/s	9.24 Mbit/s
ā	80%	0.36 Mbit/s	0.71 Mbit/s	1.78 Mbit/s	3.56 Mbit/s	5.34 Mbit/s	7.12 Mbit/s	8.90 Mbit/s	10.69 Mbit/s
\downarrow	100%	0.45 Mbit/s	0.90 Mbit/s	2.24 Mbit/s	4.48 Mbit/s	6.72 Mbit/s	8.97 Mbit/s	11.21 Mbit/s	13.45 Mbit/s

Max. frame rate



WS 810F I / WS 810P I Installation Instructions

Precautions

- When opening the stations ESD precautions must be observed.
- The stations may only be opened by authorised service engineers.

Restricted video

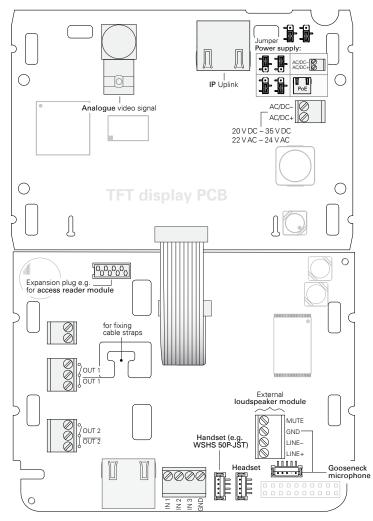
 Video cannot be switched over WAN networking via G8-WAN, G3-WAN!

Power supply

- Power supply must be connected to the TFT display PCB (for supply via PoE and external supply).
- When using analogue video, an isolated power supply unit is mandatory.
- The device cannot be supplied with PoE and external power supply simultaneously. But if desired, an appropriate configuration of the switch is required (Ethernet port may not be blocked)!

Note: The use of the analogue video connector is also possible with PoE.

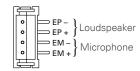
Connection



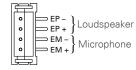
Ethernet connection:

The RJ45 jack on the **TFT display PCB** must be used!

Connection handset:



Connection headset:



Note

The headset jack has to be activated via an ICX message (see below).

ICX message for connection of headset

Microphone / loudspeaker	Task	Туре	Data (variable length)	Server-SW
Switchover microphone / loudspeaker (subscriber)	40	92	TTTT 050Z	Pro 800 2.1

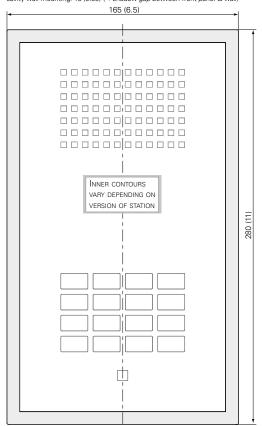
Variable TTTT \rightarrow 4-digit call number of the subscriber Variable Z \rightarrow 0 = deactivate; 1 = activate; 2 = toggle



Dimensions front panel

Measuring units in mm (inch), not to scale!

Depth: 13 (0.51) cavity wall mounting: 15 (0.59) (⇒ shadow gap between front panel & wall)

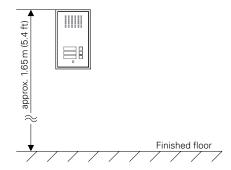


Mounting instructions

- Do not expose the station to extreme temperature (see "Technical Data")
- For flush mounting a flush mount kit WSFB 50P (available separately) is required.
- For surface mounting a surface mount kit WSSH 50P (available separately) is required.

Recommended mounting height

The upper edge of the station approx. 1.65 m (5.4 ft) from the finished floor. Please adapt the mounting height to the individual needs.



Mounting recommendations WS 810F

Due to sealed microphone and loudspeaker openings, closed-sealed membrane surface stations have acoustic limitations. For that reason, consider the recommendations below when planning the system:

- Ideally, the station is mounted close to the speaker.
- The optimal speaking distance is between 0.3 m to 1 m.
- If it is not possible to mount the station in the recommended position (e.g. due to constructional limitations), a remote microphone can be installed in order to enhance speech quality.
- In case of high ambient noise (>75 dB) or great speaking distances, it is recommended to install additional loudspeakers (e.g. WSLM 52F or WSLM 56F).

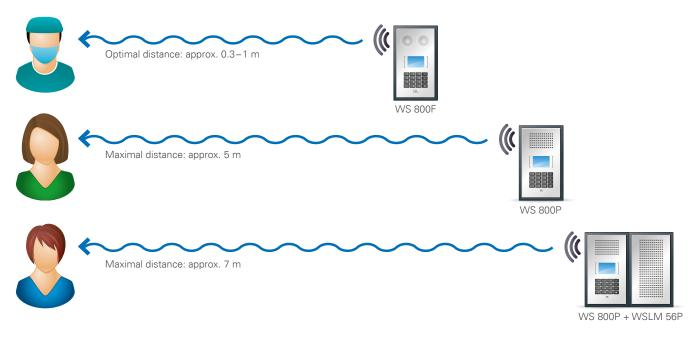
Volume limitation WS 810F

If closed-sealed membrane surface stations are installed in rooms with long reverberation time and/or high reflection density (e.g. tiled clean rooms without sound absorbing measures), and are used in OpenDuplex® mode, the volume level has to be reduced due to high acoustic feedback. In case of particularly challenging conditions or conversations between two closed-sealed membrane surface stations, it is recommended to set the volume not higher than "level 8".



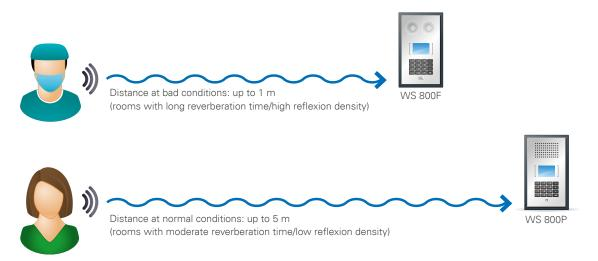
Listening distance

Depending on the station's version, consider the following listening distances:



Speaking distance

Depending on the station's version, consider the following listening distances:



Quality tested. Reliable. Smart.

COMMEND products are developed and manufactured by Commend International in Salzburg, Austria.

The development and manufacturing processes are certified in accordance with **EN ISO 9001:2008**.



The technical data contained herein has been provided solely for informational purposes and is not legally binding. Subject to change, technical or otherwise. IoIP®, OpenDuplex® and Commend® are trademarks registered by Commend International GmbH. All other brands or product names are trademarks or registered trademarks of the respective owner and have not been specifically earmarked.

A strong worldwide network

COMMEND is represented the world over by local Commend Partners and helps to improve security and communication with tailored Intercom solutions.

www.commend.com

